

Community Health Needs Assessment

Collaboration for Sustaining Health Equity

OSF Saint Clare Medical Center

Bureau County



2022 CHNA Summary

Bureau County Community Health Needs Assessment 2022

Collaboration for Sustaining Health Equity The Bureau County Community Health-Needs Assessment is a collabortive undertaking by OSF Saint Clare Medical Center to highlight the health needs and well-being of residents in Bureau County.

Through this needs assessment, collaborative community partners have identified numerous health issues impacting individuals and families in the Bureau County region. Several themes are prevalent in this health-needs assessment - the demographic composition of the Bureau County region, the predictors for and prevalence of diseases, leading causes of mortality, accessibility to health services and healthy behaviors. Results from this study can be used for strategic decision-making purposes as they directly relate to the health needs of the community. The study was designed to assess issues and trends impacting the communities served by the collaborative, as well as perceptions of targeted stakeholder groups.

In order to perform these analyses, information was collected from numerous secondary sources, including publicly available sources as well as private sources of data. Additionally, survey data from 559 respondents in the community were assessed with a special focus on the at-risk or economically disadvantaged population. Areas of investigation included perceptions of the community health issues, unhealthy behaviors, issues with quality of life, healthy behaviors, and access to medical care, dental care, prescription medications and mental-health counseling. Additionally, social determinants of health were analyzed to provide insights into why certain segments of the population behaved differently.

Ultimately, the identification and prioritization of the most important health-related issues in the Bureau County region were identified. The collaborative team considered health needs based on:

- magnitude of the issue (i.e., what percentage of the population was impacted by the issue);
- 2. severity of the issue in terms of its relationship with morbidities and mortalities;
- 3. potential impact through collaboration.

Using a modified version of the Hanlon Method, the collaborative team prioritized two significant health needs:

- Behavioral Health including mental health and substance abuse
- Healthy Behaviors defined as healthy eating and active living, and impact on obesity



Behavioral Health

Mental Health and Substance Abuse

Bureau County Community Health Needs Assessment 2022

Collaboration for Sustaining Health Equity

MENTAL HEALTH

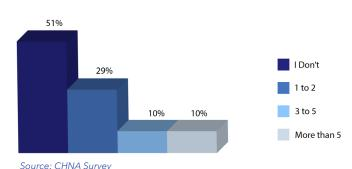
The CHNA survey asked respondents to indicate prevalence of mental-health issues, namely depression and stress/anxiety. Of respondents, 49% indicated they felt depressed in the last 30 days and 39% indicated they felt anxious or stressed.

Depression tends to be rated higher by younger people, those with less income and those living in an unstable (e.g., homeless) housing environment. Stress and anxiety tend to be rated higher for younger people, those with less income and those living in an unstable (e.g., homeless) housing environment.

Respondents were also asked if they spoke with anyone about their mental health in the past year. Of respondents 30% indicated that they spoke to someone, the most common response was to a doctor/nurse (37%). In regard to self-assessment of overall mental health, 11% of respondents stated they have poor overall mental health. In the 2022 CHNA survey, respondents indicated that mental health was the most important health issue.

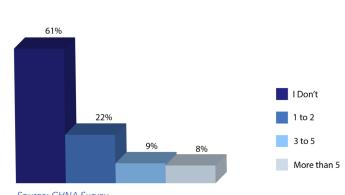
Felt Depressed Last 30 Days

Bureau County 2022



Felt Anxious or Stressed Last 30 Days

Bureau County 2022



Source: CHNA Survey

Behavioral Health

Mental Health and Substance Abuse

Bureau County Community Health Needs Assessment 2022

Collaboration for Sustaining Health Equity

SUBSTANCE ABUSE

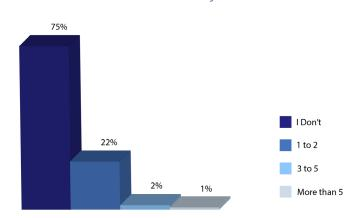
Of survey respondents, 25% indicated they consume at least one alcoholic drink each day. Alcohol consumption tends to be rated higher by White people, those with higher income and those with higher education. Of survey respondents, 7% indicated they improperly use prescription medications (oftentimes opioids) each day to feel better and 5% indicated the use marijuana each day.

Note that misuse of prescription medication tends to be rated higher by those with lower education, those with less income and those living in an unstable (e.g., homeless) living environment.

Marijuana use tends to be rated higher by younger people, those with lower education, those with less income and those living in an unstable (e.g., homeless) living environment. Finally, of survey respondents, 1% indicated they use illegal drugs on a daily basis.

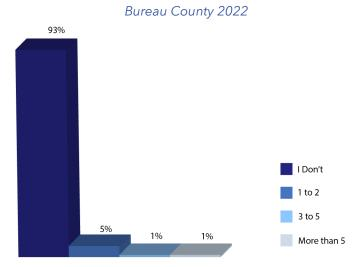
Daily Alcohol Consumption

Bureau County 2022



Source: CHNA Survey

Daily Improper Use of Prescription Medication



Source: CHNA Survey

Behavioral Health

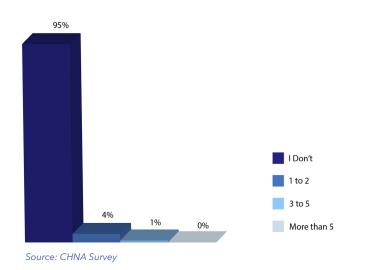
Mental Health and Substance Abuse

Bureau County Community Health Needs Assessment 2022

Collaboration for Sustaining Health Equity

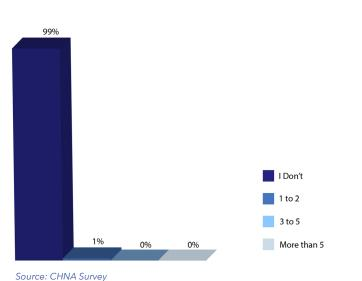
Daily Marijuana Use

Bureau County 2022



Daily Use of Illegal Substances

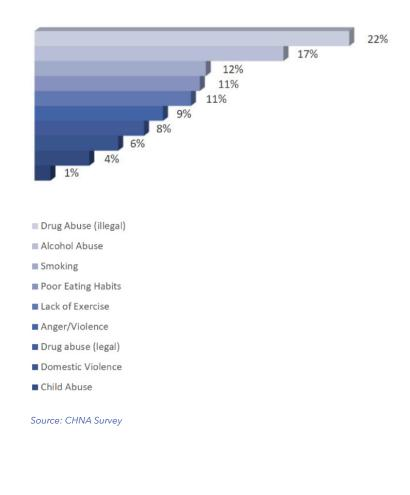
Bureau County 2022



In the 2022 CHNA survey, respondents rated drug abuse (illegal) as the most prevalent unhealthy behavior (22%) in Bureau County, followed by alcohol abuse (17%).

Perceptions of Unhealthy Behaviors

Bureau County 2022



Healthy Behaviors

Healthy Eating Active Living Obesity

Bureau County Community Health Needs Assessment 2022

Collaboration for Sustaining Health Equity

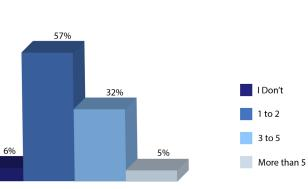
HEALTHY EATING

A healthy lifestyle, comprised of a proper diet, has been shown to increase physical, mental and emotional well-being. Consequently, nutrition and diet are critical to preventative care.

Almost two-thirds (63%) of residents report no consumption or low consumption (1-2 servings per day) of fruits and vegetables per day. Note that the percentage of residents who consume five or more servings per day is only 5%. The most prevalent reasons for failing to eat more fruits and vegetables were the lack of desire and lack of importance.

Daily Consumption of Fruits and Vegetables

Bureau County 2022



Source: CHNA Survey

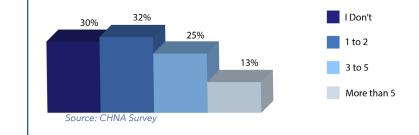
ACTIVE LIVING

A healthy lifestyle, comprised of regular physical activity, has been shown to increase physical, mental, and emotional well-being. Consequently, regular physical activity is critical to preventative care.

Note that 30% of respondents indicated that they do not exercise at all, while the majority (57%) of residents exercise 1-5 times per week. The most common reasons for not exercising are not having enough energy or a dislike of exercise.

Days of Exercise in Last Week

Bureau County 2022



6

Healthy Behaviors

Healthy Eating Active Living Obesity

Bureau County Community Health Needs Assessment 2022

Collaboration for Sustaining Health Equity

OBESITY

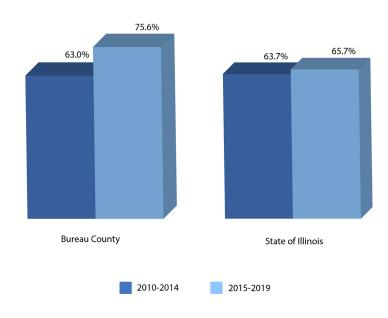
In Bureau County, over three-quarters (75.6%) of residents were diagnosed with obesity and being overweight. In the 2022 CHNA survey, respondents indicated that being overweight was the third most important health issue and was rated as the most prevalently diagnosed health condition. Research strongly suggests that obesity is a significant problem facing youth and adults nationally, in Illinois, and within Bureau County. The U.S. Surgeon General has characterized obesity as "the fastest-growing, most threatening disease in America today."

According to the Obesity Prevention Initiative from the Illinois General Assembly, 20% of Illinois children are obese. With children, research has linked obesity to numerous chronic diseases including Type II diabetes, hypertension, high blood pressure and asthma. Adverse physical health side effects of obesity include orthopedic problems due to weakened joints and lower bone density. Detrimental mental health side effects include low self-esteem, poor body image, symptoms of depression and suicide ideation.

Obesity impacts educational performance as well; studies suggest school absenteeism of obese children is six times higher than that of non-obese children. With adults, obesity has far-reaching consequences. Testimony to the Illinois General Assembly indicated that obesity-related illnesses contribute to worker absenteeism, slow workflow, and high worker compensation rates. A Duke University study on the effects of obesity in the workforce noted 13 times more missed workdays by obese employees than non-obese employees. Nationwide, lack of physical activity and poor nutrition contribute to an estimated 300,000 preventable deaths per year.

Overweight and Obese

Bureau County 2010-2019



Source: Illinois Behavioral Risk Factor Surveillance System

Collabortive Team

COLLABORATIVE TEAM

John Bowser OSF Healthcare System

Gary Bruce Bruce Jewelers

Marcia Hartwig OSF Healthcare System

Jackie Kernan OSF Healthcare System

Stephanie Morris OSF Healthcare System

Deb Madsen OSF Healthcare System

Jerry Neumann Princeton City Council

Samantha Rux OSF Healthcare System

Tony Sorcic Rotary District 6420

Thomas Tester MTM Recognition

FACILITATORS

Michelle A. Carrothers OSF Healthcare System

Dawn Tuley OSF Healthcare System

Dr. Laurence G. Weinzimmer (*Principal Investigator*) Bradley University



8

2022

Bureau County Community Health Needs Assessment

Collaboration for Sustaining Health Equity